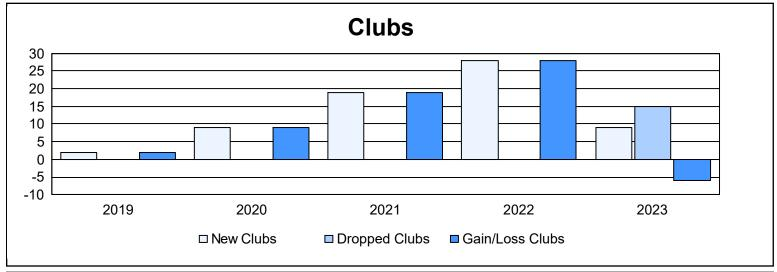
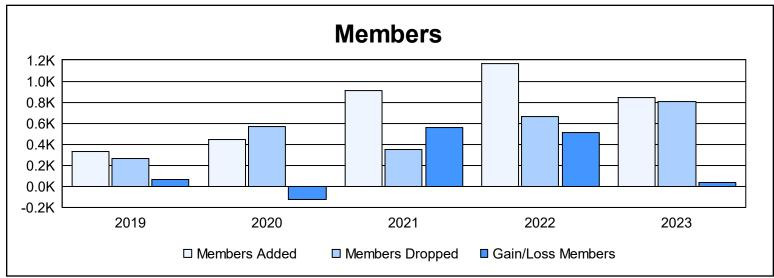
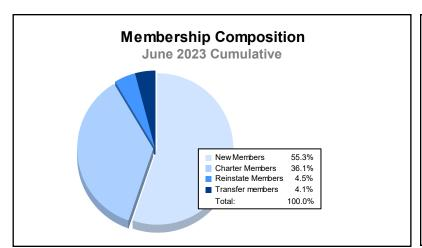
District 325 F

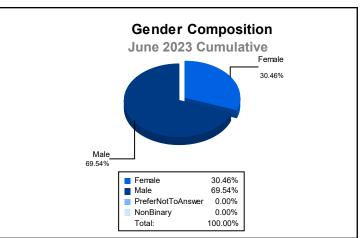
As of June 2023 Cumulative

Year	New Clubs	Dropped Clubs	Gain/ Loss Clubs	New Members	Charter Members	Reinstate Members	Transfer Members	Total Member Added	Total Members Dropped	Gain/ Loss Members
2018-2019	2	0	2	228	81	18	8	335	267	68
2019-2020	9	0	9	171	262	16	0	449	570	-121
2020-2021	19	0	19	430	449	30	2	911	348	563
2021-2022	28	0	28	450	685	26	8	1,169	660	509
2022-2023	9	15	-6	464	303	38	34	839	807	32
Average	13	3	10	349	356	26	10	741	530	210









MBR0065 Page 2 of 2 5/10/2024 0:29:06PM